Suspected Nevada Drug Overdose Surveillance Monthly Report December 2020: Statewide Report

The Centers for Disease Control and Prevention (CDC) Overdose Data to Action (OD2A) is a program that supports state, territorial, county, and city health departments in obtaining more comprehensive and timelier data on overdose morbidity and mortality. The program is meant to enhance opioid overdose surveillance, reporting, and dissemination efforts to better inform prevention and early intervention strategies. The information contained in this monthly report highlights suspected **overdose morbidity** within the state of Nevada utilizing emergency department (ED) visits data from the National Syndromic Surveillance Program for the period: *January 1, 2020 to November 30, 2020*.

Report Highlights:

- All suspected drug-related ED visit rates increased slightly from October 2020 to November 2020.
- While suspected drug-related ED visits increased slightly by about 4%, suspected opioid visits increased by 28% and heroin visits increased by 16% compared to this time last year.
- Patients that visited the ED for drug-related issues in November 2020 were more likely to be male, White, and between the ages of 15-34.

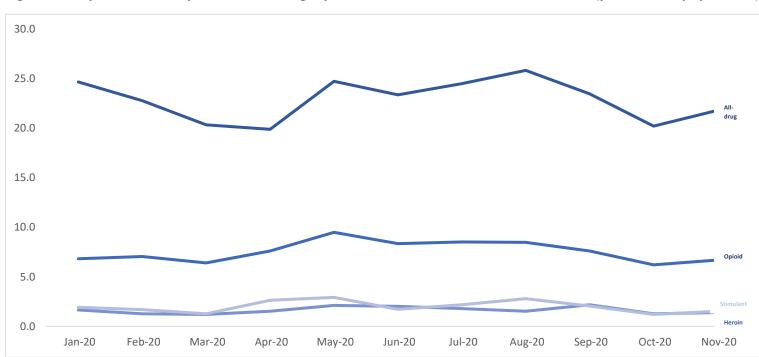


Figure 1. Suspected monthl	v rates for all drug. OI	pioid, heroin,	stimulant-related ED visits (per 100.000 population)

Substance	Jan-20	Feb-20	Mar-20	Apr-20	May-20	Jun-20	Jul-20	Aug-20	Sep-20	Oct-20	Nov-20
All-drug	24.6	22.8	20.3	19.9	24.7	23.3	24.5	25.8	23.4	20.2	21.8
Opioid	6.8	7.0	6.4	7.6	9.5	8.3	8.5	8.5	7.6	6.2	6.7
Heroin	1.7	1.3	1.2	1.5	2.1	2.0	1.8	1.5	2.2	1.3	1.4
Stimulant	1.9	1.7	1.3	2.6	2.9	1.7	2.2	2.8	2.0	1.2	1.5
Technical Notes:											

Data Sources: National Syndromic Surveillance Program is a near real-time method of categorizing visits to the ED across Nevada based on a patient's chief complaint and/or discharge diagnosis. Case definitions: Case definitions and queries for suspected all drug, opioid, heroin, and stimulant ED visits are created and provided by CDC and include chief complaint keywords and ICD-10-CM discharge diagnosis codes.

Analysis: ED visit rates per 100,000 population were calculated using Census Bureau estimates. ED visit counts for age and sex categories with less than 10 counts for any month were not included. Limitations: Statewide, the National Syndromic Surveillance Program is estimated to capture approximately 80% of Nevada emergency department visits, and thus may underestimate the occurrence of overdoses across the state. Since not everyone who overdoses is able to make it to the ED, this report may underestimate the total overdose burden in the state.

Address questions/comments to Nevada OD2A's opioid epidemiologist, Shawn Thomas, MPH, at shawnt@unr.edu.





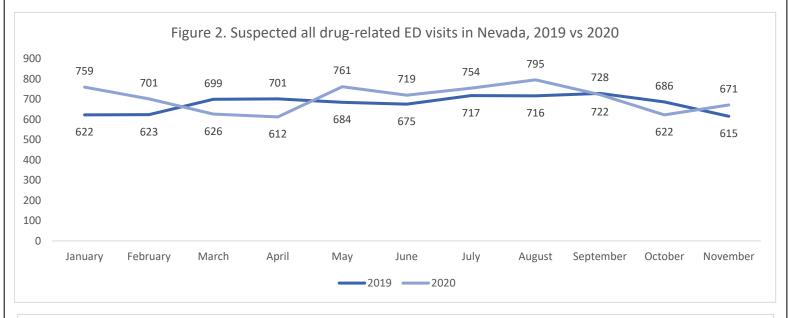


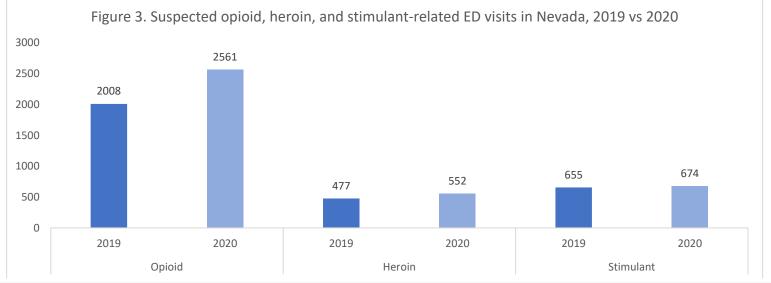
2019 vs 2020 Comparisons:

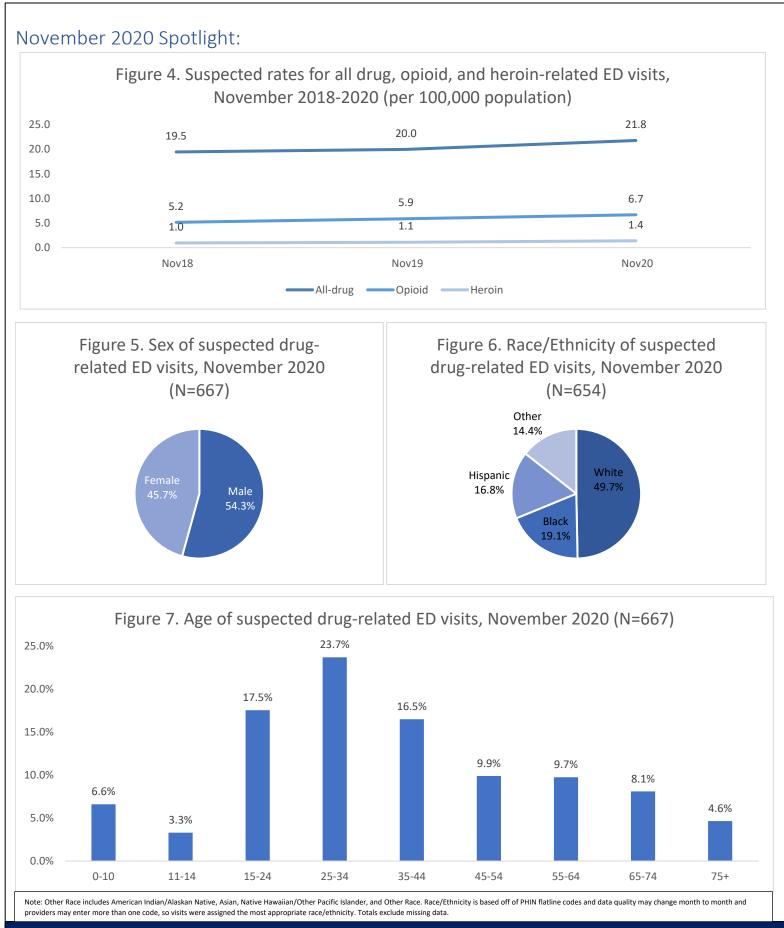
Table 1. Suspected all-drug, opioid, heroin, and stimulant-related ED visits in Nevada, 2019 vs 2020

	All drug visits		Opioid visits		Heroin visits		Stimulant visits	
Month	2019	2020	2019	2020	2019	2020	2019	2020
January	622	759	168	210	36	51	42	59
February	623	701	163	217	48	39	47	52
March	699	626	207	197	52	37	73	39
April	701	612	193	234	39	47	54	81
May	684	761	163	292	39	65	68	90
June	675	719	180	257	43	62	70	53
July	717	754	207	262	45	55	63	67
August	716	795	192	261	57	47	83	86
September	728	722	175	234	40	67	53	63
October	686	622	179	191	44	39	50	37
November	615	671	181	206	34	43	52	47
Total	7466	7742	2008	2561	477	552	655	674
% Change	+3.7%*		+27.5%*		+15.7%*		+2.9%*	

Note: Total reflects the sum of ED visits for specific substance-related ED visits from January-November for a particular year. Data undergoes internal quality checks, so data may be subject to change slightly in future reports. % Change indicates the difference in visits between 2019 and 2020. *Indicates a statistically significant % change from 2019 to 2020 (p-value<0.05). From April to September 2020 there was a decline in people presenting to the ED for any reason, so interpret differences between years with caution.







Address questions/comments to Nevada OD2A's opioid epidemiologist, Shawn Thomas, MPH, at shawnt@unr.edu.



Nevada Public Health Training Center

