# **Nevada State Unintentional Drug Overdose Reporting System**

### Report of 2019 Deaths - Statewide

**Overview**: The Centers for Disease Control and Prevention (CDC) Overdose Data to Action (OD2A) is a program that supports state, territorial, county, and city health departments in obtaining more comprehensive and timelier data on overdose morbidity and mortality. The program is meant to enhance opioid overdose surveillance, reporting, and dissemination efforts to better inform prevention and early intervention strategies.

The information contained in this biannual report highlights **overdose mortality** within the state of Nevada utilizing the State Unintentional Drug Overdose Reporting System (SUDORS) for the period beginning *January 1, 2019 to December 31, 2019*.

<u>Data Source</u>: SUDORS uses death certificates and coroner/medical examiner reports (including post-mortem toxicology testing results) to capture detailed information on toxicology, death scene investigations, route of drug administration, and other risk factors that may be associated with a fatal overdose.

<u>Case Definitions</u>: A death that occurred in Nevada where the decedent's place of residence was Nevada and was assigned any of the following ICD-10 underlying cause-of-death codes on the death certificate: X40-44 (unintentional drug poisoning) or Y10-Y14 (drug poisoning of undetermined intent); or a death classified as a drug overdose death by the Medical Examiner/Coroner.

<u>Limitations</u>: Data is delayed due to the time required to abstract data from multiple sources. Data completeness is dependent on information documented at time of death and therefore leads to large amounts of missing data.

#### The report includes details on:

Section 1: Demographic Characteristics of Cases

Section 2: Breakdown of Top Substances Listed in the Cause of Death

<u>Section 3</u>: Mental Health, Substance Use, and Institutionalization Prior to Death

Section 4: Appendix (containing complete tables for sections 1-3)

### **Key Findings**:

There were 510 total drug overdose deaths reported in SUDORS among Nevada residents from January 1, 2019 to December 31, 2019 in Nevada.

- Cases were mostly male, white, had a high school education or less and between the ages of 35-64 (Figures 1-4).
- Opioids were listed in the cause of death for over half of cases (Table 2).
- Prescription opioids were listed in the cause of death in about 21% of cases, heroin was listed in about 20% of cases, and fentanyl was listed in about 16% of cases (Figure 5).
- Methamphetamine was listed as one of the substances in the cause of death in over half of cases reported (Figure 6).
- Approximately 33% of cases had a documented mental health problem prior to death (Figure
- About 9% of cases had a documented prior history of overdose (Figure 8).
- About 8% of cases were recently released from a hospital prior to death (Figure 9).

#### Questions or comments?

Please contact Nevada OD2A's opioid epidemiologist, Shawn Thomas, MPH, at shawnt@unr.edu.

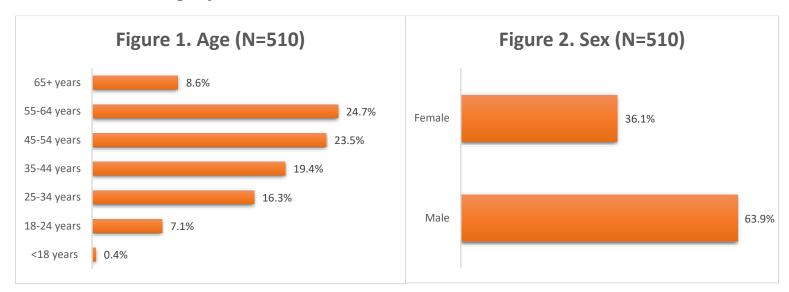


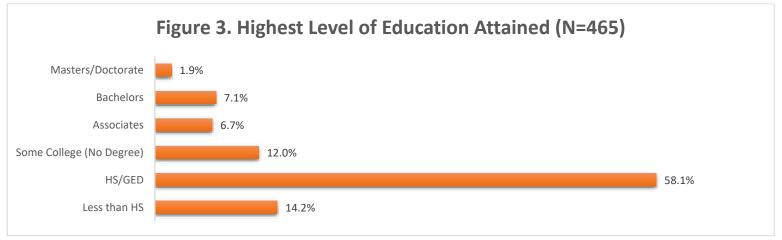


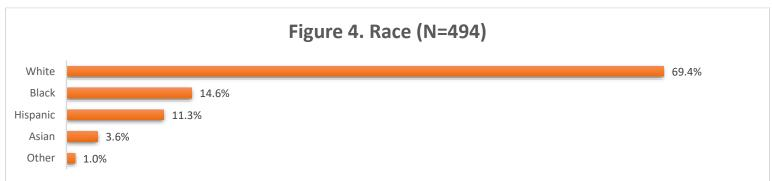




### **Section 1: Demographic Characteristics of Cases**





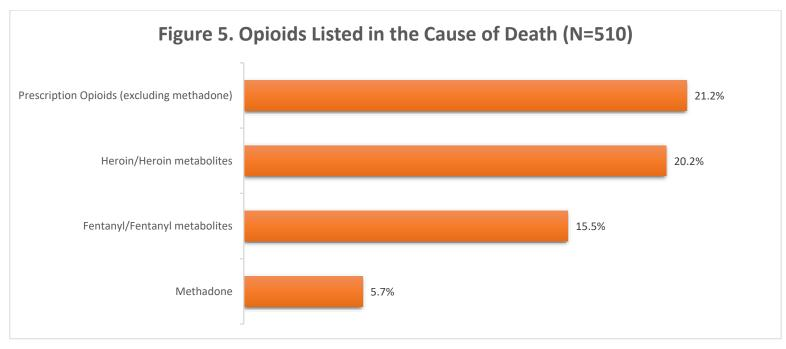


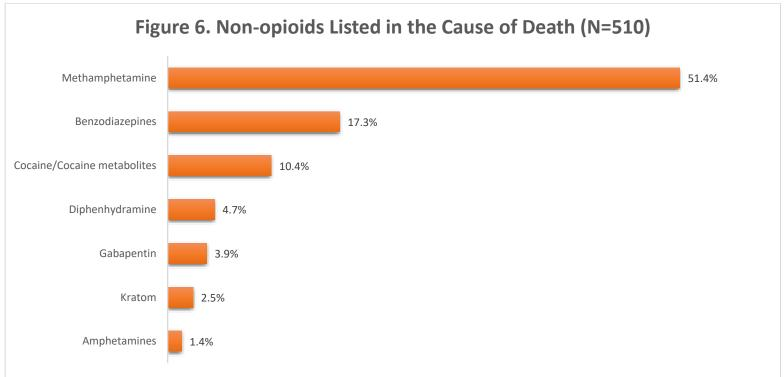
<sup>\*</sup>Data not available for all cases in Figures 3-4. Percentages exclude missing data, so these statistics may not represent the true proportion of case characteristics.

<u>Summary</u>: There were 510 drug overdose deaths from January 1, 2019 to December 31, 2019. Overdose deaths occurred most frequently among individuals who were 55-64 years old (24.7%), followed by 45-54 years (23.5%), and 35-44 years (19.4%) (**Figure 1**). Deaths were more common among males (63.9%) (**Figure 2**). Over 70% of decedents possessed either a high school diploma/GED (58.1%) or less than a high school education (14.2%) (**Figure 3**). Cases were mostly White (69.4%), Black (14.6%), and

Hispanic (11.3%) (**Figure 4**). In addition, 10.6% of cases were homeless and 7.9% had served in the armed forces (**Appendix, Table 1**).

### Section 2: Breakdown of Top Substances Listed on the Cause of Death





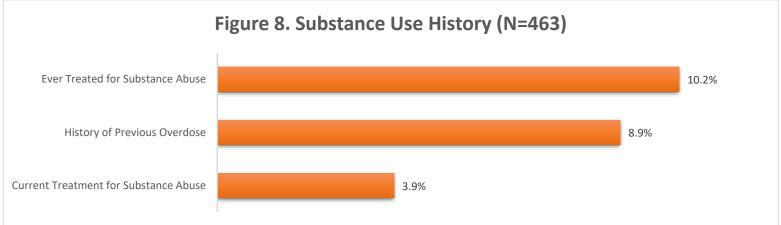
**Note**: Substances listed in Figures 5 and 6 are not mutually exclusive, and decedents may have had multiple substances listed in the cause of death.

<u>Summary</u>: The top three opioids listed in the cause of death were prescription opioids excluding methadone (21.2%), heroin and heroin metabolites (20.2%), and fentanyl and fentanyl metabolites (15.5%). (**Figure 6**). The top three non-opioids listed in the

cause of death were methamphetamine (51.4%), benzodiazepines (17.3%), and cocaine and cocaine metabolites (10.4%) (**Figure** 6).

### Section 3: Mental Health, Substance Use, and Institutionalization Prior to Death







<sup>\*</sup>Circumstances prior to death were not available for all cases in Figure 7-9. Percentages exclude missing data and likely underestimate the true proportion of case characteristics.

<u>Summary</u>: Among those with known circumstances prior to death, about a third of decedents had a mental health problem, and 13.6% had a history of thoughts, plans, or attempts of suicide (**Figure 7**). About 10.2% of decedents were ever treated for substance abuse, 3.9% were currently being treated for substance abuse prior to death, and 8.9% had a previous overdose (**Figure** 

**8**). About 7.6% of decedents were recently released from the hospital and 4.5% were released from jail, prison, or other detention facility prior to death (**Figure 9**).

## **Section 4: Appendix**

Table 1. Demographic characteristics of unintentional or undetermined overdose related deaths in Nevada from January 1, 2019 to December 31, 2019.				
Characteristic	N=510	%		
Age				
<18 years	2	0.4%		
18-24 years	36	7.1%		
25-34 years	83	16.3%		
35-44 years	99	19.4%		
45-54 years	120	23.5%		
55-64 years	126	24.7%		
65+ years	44	8.6%		
Sex				
Male	326	63.9%		
Female	184	36.1%		
Education Level				
Less than HS	66	14.2%		
HS/GED	270	58.1%		
Some College	56	12.0%		
Associates	31	6.7%		
Bachelors	33	7.1%		
Masters/Doctorate	9	1.9%		
Race				
Asian	18	3.6%		
Black	72	14.6%		
Hispanic	56	11.3%		
Other	5	1.0%		
White	343	69.4%		
Homeless				
Yes	54	10.6%		
Military				
Yes	37	7.9%		

Note: Missing data excluded.

Table 2. Top substances listed in the cause of death of unintentional or undetermined overdose				
related deaths in Nevada from January 1, 2019 to Decem Type of Substance	n=510	%		
Opioids	293	57.5%		
Prescription Opioids (excluding methadone)	108	21.2%		
Heroin/Heroin metabolites	103	20.2%		
Fentanyl/Fentanyl metabolites	79	15.5%		
Methadone	29	5.7%		
Non-opioids				
Methamphetamine	262	51.4%		
Benzodiazepines	88	17.3%		
Cocaine/Cocaine metabolites	53	10.4%		
Diphenhydramine	24	4.7%		
Gabapentin	20	3.9%		
Kratom	13	2.5%		
Amphetamines	7	1.4%		

Note: Substances are not mutually exclusive.

Table 3. Mental health, substance use, and institutionalization history preceding death for unintentional or undetermined overdose related deaths in Nevada from January 1, 2019 to December 31, 2019.				
Characteristic	N=463	%		
Mental health				
Mental health problem	152	32.8%		
Victim had a history of suicidal thoughts, plans or attempts	63	13.6%		
Substance abuse				
Ever treated for substance abuse	47	10.2%		
Current treatment for substance abuse	18	3.9%		
History of previous overdose	41	8.9%		
Institutionalized				
Recent Release from Jail, Prison, or Detention Facility	21	4.5%		
Recent Release from Hospital	35	7.6%		

Note: Missing data excluded. Circumstances prior to death were not available for all cases. These findings likely underestimate the true proportion of case characteristics.