Nevada Drug Overdose Surveillance Monthly Report

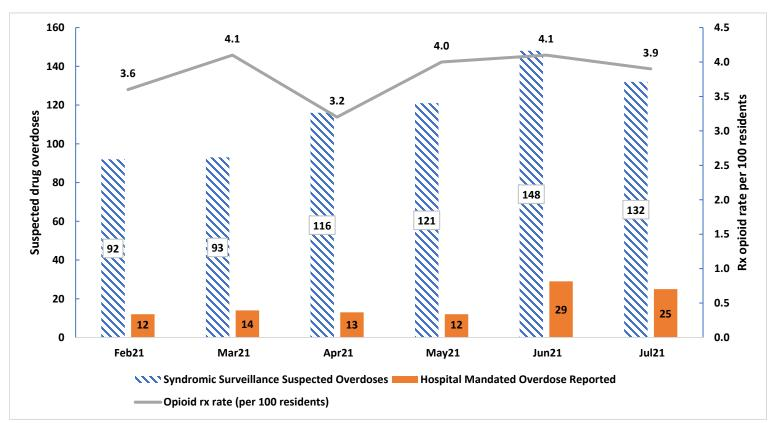
August 2021: Washoe County

The Centers for Disease Control and Prevention (CDC) Overdose Data to Action (OD2A) is a program that supports state, territorial, county, and city health departments in obtaining more comprehensive and timelier data on overdose morbidity and mortality. The program is meant to enhance opioid overdose surveillance, reporting, and dissemination efforts to better inform prevention and early intervention strategies. This monthly report contains information on overdose within **Washoe County** in Nevada utilizing emergency department (ED) visits data from the National Syndromic Surveillance Program, mandated reporting of drug overdose from hospitals in Nevada (per NRS 441A.120), and data from the Prescription Drug Monitoring Program (PDMP) for the month of July 2021.

Report Highlights:

- Suspected drug-related ED visits <u>decreased by 11%</u> from June 2021 to July 2021 in Washoe County.
- Suspected drug-related ED visit rates did not change much from July 2020 to July 2021 in Washoe County.
- Compared to the previous month, opioid prescriptions dispensed per 100 residents <u>decreased by 5%</u> in July 2021 in Washoe County.

Figure 1. Suspected drug overdoses from Syndromic Surveillance and hospital reporting with prescription (Rx) opioid rates (per 100 residents) in Washoe County, February 2021 – July 2021



Technical Notes:

Data Sources: National Syndromic Surveillance Program is a near real-time method of categorizing visits to the ED across Nevada based on a patient's chief complaint and/or discharge diagnosis. 441A overdose counts are reported by hospitals that are mandated to report suspected drug overdoses to the Chief Medical Office or other designee, per NRS 441A.120. The Prescription Drug Monitoring Program is a database of information regarding the controlled substance prescriptions that were dispensed to patients in Nevada.

Case definitions: For National Syndromic Surveillance Program, case definitions and queries for suspected all drug ED visits are created and provided by CDC and include chief complaint keywords and ICD-10-CM discharge diagnosis codes. Opioid prescriptions include any opioid analgesic controlled substance prescriptions dispensed, including schedule II, III, IV prescription opioids that are entered into the PDMP

Analysis: ED visit counts with < 10 counts for any month were not included. The opioid prescription rate for each month per 100 residents is calculated based off of the estimated annual population for all of the counties in the region based off of State Demographer estimates, so rates calculated may vary slightly compared to other reports.

Limitations: Statewide, the National Syndromic Surveillance Program is estimated to capture visits from approximately 90-95% of Nevada emergency department facilities, and thus may underestimate the occurrence of overdoses across the state. Since not everyone who overdoses is able to make it to the ED, this report may underestimate the total overdose burden in the state. The 441A overdose counts, although mandated, may not be reported by every hospital, and may underestimate the occurrence of overdoses is able to make it to the ED, this report may underestimate the total overdose burden in the state. The 441A overdose counts, although mandated, may not be reported by every hospital, and may underestimate the occurrence of overdoses is able to make it to the ED. This report may underestimate the total overdose counts, although mandated, may not be reported by every hospital, and may underestimate the occurrence of overdoses is able to make it to the ED. This report may underestimate the occurrence of overdoses is able to make it to the number of prescriptions filled to Nevada residents, and does not capture whether the medications were taken as prescribed or taken by the prescribed patient. In addition, a person can be included for more than one prescription (not mutually exclusive).

Address questions/comments to Nevada OD2A's opioid epidemiologist, Shawn Thomas, MPH, at shawnt@unr.edu.

Please provide feedback about this report here: Survey

This publication was supported by the Nevada State Department of Health and Human Services through Grant Number NU17CE925001 from the Centers for Disease Control and Prevention. Its contents are solely the responsibility of the authors and do not necessarily represent the official views of the Department nor the Centers for Disease Control and Prevention.

Nevada Department of Health and Human Service Heiping Poople I's who we are and what we do.





I. Syndromic Surveillance:

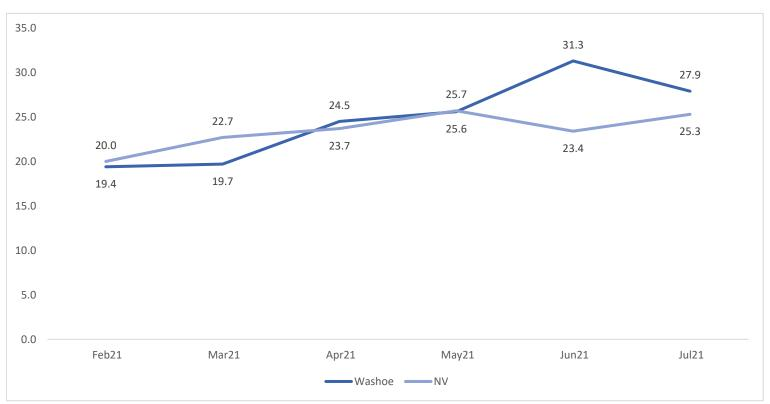
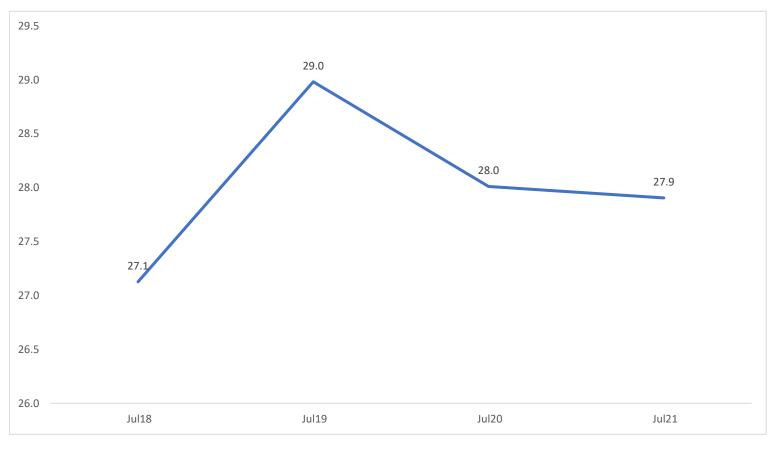
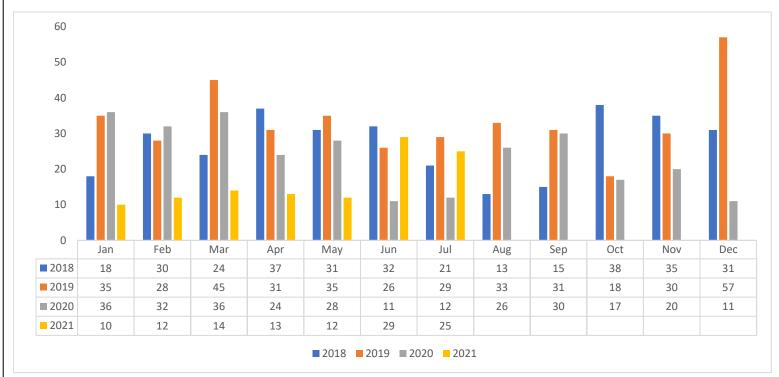


Figure 2. Monthly rates for suspected all drug-related ED visits, NV vs Washoe, February 2021 - July 2021 (per 100,000 population)

Figure 3. Monthly rates for suspected all drug-related ED visits in Washoe, July 2018-2021 (per 100,000 population)



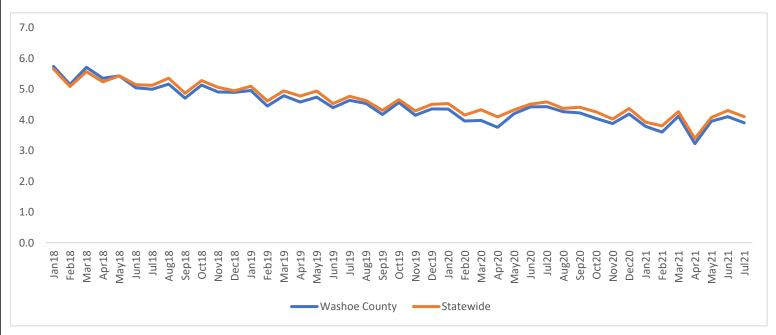
II. Hospital Mandated Drug Overdose Reporting (per NRS 441A.120):



Note: The number of hospitals that report overdoses to Nevada Department of Health and Human Services has increased over time, so interpret differences between years with caution. In addition, some reporting to hospitals may be lagged, so data is preliminary and subject to change.

III. Prescription Drug Monitoring Program:

Figure 5. Monthly opioid prescription rates per 100 residents in NV and Washoe, 2018-2020



Address questions/comments to Nevada OD2A's opioid epidemiologist, Shawn Thomas, MPH, at shawnt@unr.edu.

Please provide feedback about this report here: Survey

This publication was supported by the Nevada State Department of Health and Human Services through Grant Number NU17CE925001 from the Centers for Disease Control and Prevention. Its contents are solely the responsibility of the authors and do not necessarily represent the official views of the Department nor the Centers for Disease Control and Prevention.



Nevada Public Health Training Center



Figure 4. Statewide count of overdoses reported by hospitals in Washoe County among NV residents, 2018-2021